

# MANGO POWER Union User Manual

# Contents

Introduction	1
Abbreviation	1
Safety Instructions	2
MANGO POWER App	3
Features	3
What's in the Box	5
How to Connect	5
Let's Get Started	8
Touchscreen	8
Technical Specifications	12
FAQ	14
Storage and Maintenance	14
Declaration	14
Annendix	16

## Introduction

7

#### Congratulations on your purchase of the MANGO POWER Union.

The MANGO POWER Union consists of 2 parts: the main base – the Power Home – and the detachable Power Move. It can output power at 4000W from its pure sine wave inverter, 100W PD USB-C port, two MPPT controllers which handle up to 2000W solar input for single MPPT. You can use your MANGO POWER Union to back up essential circuits and important appliances at home.

Furthermore, the MANGO POWER Union supports both Wi-Fi and Bluetooth connections, you can remote control via the MANGO POWER App (iOS & Android)

## **Abbreviation**

7

MPU: MANGO POWER Union

mUnion: Unique and ultra-fast linking between Power Home and Power Move

AC: Alternating Current DC: Direct Current SOC: State of Charge

**Grid:** Home Power Supplied by Utility **MPPT:** Maximum Power Point Tracking

#### Here is a brief breakdown of the system's specifications:



#### MANGO POWER Union

Battery Capacity: 6.9kWh

Output: 120V~, Max 4000W, 5V~20V-, Max 350W

AC Input: 2 x (120V~, 20A), Max 3300W PV Input: 2 x (60V~150V~, 20A), Max 4000W

Power Modes: Backup Mode/Time-based Control Mode/Economical Mode



#### MANGO POWER Move

Battery Capacity: 2.3kWh

Output: 120V~, Max 2000W, 5V~20V-, Max 350W

AC Input: 120V~, 20A, Max 1300W PV Input: 60V~150V~, 20A, Max 2000W

Power Modes: N/A



#### MANGO POWER Home

Battery Capacity: 4.6kWh Output: 120V~,Max 2000W

AC Input :  $120V \sim$ , 20A, Max 2000W

PV Input: 60V~150V = , 20A, Max 2000W

Power Modes: Backup Mode/Time-based Control Mode/Economical Mode

## **Safety Instructions**

- MANGO POWER Union should be installed by a professional engineer certified to carry out high voltage installations of 48Vdc, and 120Vac to 240Vac in residential homes.
- Carefully read this document before installation and use. Otherwise, serious damage or personal injury may result.
- This battery contains compounds which may be harmful, carcinogenic, or cause fertility disorders
  if improperly handled. Do not remove the internal battery without the express permission of the
  manufacturer or one of its designated suppliers.
- We're proud of the MANGO POWER Union's lightweight design, but it is still a 70kg+ product. Please be careful when handling and use an auxiliary transport tool if necessary.
- If you notice any extrusion, deformation, or other defect of your MANGO POWER Union, immediately stop use of the product, and contact our support staff.
- Before undertaking any installation or wiring, first make sure the MANGO POWER Union's Power Button and Breaker are in the "off" position.
- Do not dismantle or attempt to dismantle the MANGO POWER Union without the express permission
  of the manufacturer. Some of its parts are not replaceable. If you have any issue with your
  MANGO POWER Union, contact our support staff. If maintenance is required, professional
  maintenance engineers will be required.
- To protect the product during transportation, please do not stand or sit on the MANGO POWER Union's
  packing boxes. When opening and unpacking, be sure to handle with care. Do not place other items
  on top of the MANGO POWER Union.
- Do not install the MANGO POWER Union near a heater or other heat source. It is prohibited to place
  or operate this equipment in an environment with any flammable, explosive gas, or smoke.
- Do not install the MANGO POWER Union any place where it will be directly exposed to the rain, and do not allow it to soak in water or any other liquid.
- Please do not use chemical cleaners or expose the MANGO POWER Union to any other flammable or volatile chemicals.
- Do not use spray products to clean the MANGO POWER Union.
- This product should only be installed in environments that stay within its operating temperature range: Charging: 0°C~55°C (32°F~131°F), Discharging: -30°C~60°C (-22°F~140°F)
- Strictly follow guidelines laid out in this user manual when installing or using your MANGO POWER Union.
- Only use official accessories from MANGO POWER to use in conjunction with your MANGO POWER Union.
- Do not insert foreign objects into any of the MPU ports (whether AC or DC or ventilation holes).
   This power station generates the same potentially lethal AC power as a household wall outlet.
   Please use it carefully and keep children away from it.

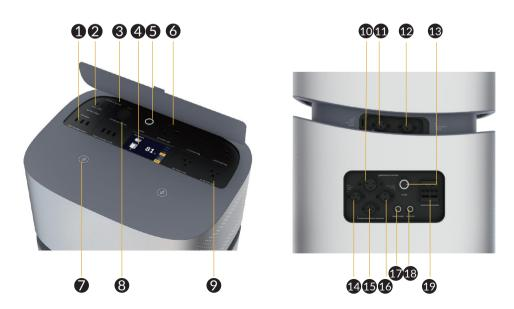
• This product must be grounded. If it should malfunction or breakdown, grounding provides a path of least resistance for electric current to reduce the risk of electric shock. This product is equipped with a cord having an equipment grounding conductor and a grounding plug. The plug must be plugged into an outlet that is properly installed and grounded in accordance with all local codes ordinances.

WARNING - Improper connection of the equipment grounding conductor is able to result in a risk of electric shock. Check with a qualified electrician if you are in doubt as to whether the product is properly grounded. Do not modify the plug provided with the product - if it will not fit the outlet, have a proper outlet installed by a qualified electrician.

## MANGO POWER App

The MANGO POWER Union, Power Home, and Power Move all support both Wi-Fi and Bluetooth connections. Please download the MANGO POWER App from the iOS App Store or Google Play before installing the MANGO POWER Union. You can download the APP and APP User Manual at link: https://www.mangopower.com/pages/support-download-index, or scan the QR code on the last page.

## **Features**



No.	Name	Description
1	6x USB-A 27W output	Quick charge USB-A ports
2	USB-C 65W/100W output	Can be used to charge most devices currently on the market at 65W/100W Max.
8	2x DC 5521 12V/5A output	Traditional ports for routers, cameras, old laptops, etc.
4	Touch Screen	Can be pressed/tapped to control the MANGO POWER Union
6	Power button for Power Move	Short press to turn the Power Move ON/OFF
6	US AC TT-30A	NEMA TT-30: standard recreational vehicle connector (120V/30A), also known as RV 30
7	2x Wireless charging 15W	Can charge your phone or other devices which support wireless charging
8	DC 12V/10A cigarette lighter port	Output port for devices with a corresponding plug such as vehicle-use vacuums, refrigerators, etc.
9	AC output 20A x4	Standard AC receptacle: widely used in areas that use 100-120V; generates almost same AC power as a household wall outlet
10	Home backup outlet	To fully backup your home's essential circuits
1	Grid AC Input for Power Move	Can connect the Power Move to grid for AC charging
12	Solar input for Power Move	Can be connected to solar panels
13	Power button for Power Home	Short press to turn the Power Home ON/OFF
14	Grid AC Input for Power Home	Can connect the Power Home to grid for AC charging
15	Communication Interface of Extension	Communication Interface for several MANGO POWER Union Extensions
16	Solar input for Power Home	Can be connected to solar panels
1	Smart charge button	Long press (>3s) to turn the Power Home's smart charge ON/OFF
18	AC ON/OFF button	Long press (>3s) to turn the Power Home's AC output ON/OFF (with 40A Home Backup Cable connected)
19	Home backup breaker	Breaker for home backup circuit

## What's in the Box

No.	Category		Quantity
1		MANGO POWER Union	1
2	6	AC Charging Cable	2
3	0	Solar Charging Cable	2
4	0	40A Home Backup Cable	1
5	Harmon Control of the	User Manual	2
6	Western State of the Control of the	Warranty Card	2
7	Gorteau	QC PASS Certificate	2

## How to connect

Before connecting the MANGO POWER Union to solar, the grid, or your home's essential circuits, please confirm the following:



#### Connecting with Solar

Both the Power Home and the Power Move have PV input ports on the backside of the device. The MANGO POWER Union supports 60V-150V solar panels. You can connect it to a roof solar system or to portable solar panels. Please use the included PV Charging Cable (MC4 Port to Aviation Port) if necessary. Up to 2x solar MPPTs can be plugged in.

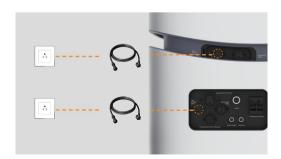
For home use, you can connect both the Power Home and the Power Move to maximize solar input. The maximum solar input of the entire MANGO POWER Union is 4000W, with 2000W coming from each module.

When using outdoors, you can independently connect the Power Move to your home solar system or connect to portable solar panels for a maximum input of 2000W.



#### Connect with the Grid

Both the Power Home and the Power Move have Grid AC input ports on the backside of the device. The MANGO POWER Union supports a maximum 3300W input. Connect the AC input ports to home sockets using the included charging cables. (Please be sure the home sockets you connect to support a current of more than 20A).



#### Connect with Your Home's Essential Circuits

In order to protect the basic circuits of your home from power outages, we recommend using the accessory mPanel Pro, which supports 2 circuits connecting to MANGO POWER Union. It can output 4000W for load use.

For detailed wiring diagrams and usage methods, please check the mPanel Pro user manual (you can download the mPanel Pro user manual through the following methods:

https://www.mangopower.com/pages/support-download-index, or scan the QR code on the last page.)

### Let's Get Started

7

Startup: short press the Power Home's and/or the Power Move's power buttons to turn them on; their indicator lights will also turn on at the same time.

Shutdown: short press the Power Home's and/or the Power Move's power button to turn them off; their indicator lights will also turn off.

The MANGO POWER Union's DC and AC power switches are integrated into the interaction LCD screen; press "DC" button and/or "AC" button on the screen to turn on/off the DC/AC output.

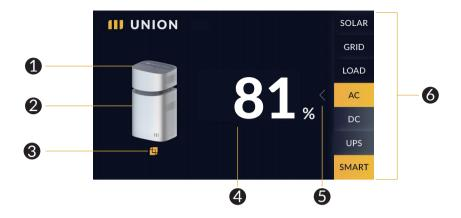
If the Power Move is detached from the Power Home, you can turn the Power Home's AC output on by long pressing the "AC ON/OFF" button for more than 3s.

## **Touchscreen**

J







1 Power Move button	4 Charge level
2 Power Home buttor	<b>5</b> Switch arrow
3 mUnion icon	6 Status bar

After tapping the ① or ②, you can separately read the Power Move's or Power Home's charge level through the pages shown below:





Tap the **5** on the homepage to move to the setting page. **7** will be shown on this page. Get more **9** by touching the **1** and **1** on setting page.







On the settings page, you can get the input & output power information, and by tapping the switch button, you can switch the MANGO POWER Union into different modes:

AC: turn ON/OFF the AC output DC: turn ON/OFF the DC output

Backup: switch to/switch off backup mode

Smart-Charge: switch to/switch off full power charging mode

240V mBoost: switch to/switch off 240V output

Touch the 10, the cue words of selecting appropriate input current will be shown on screen and then switch to input current and battery capacity setting page. Please select the appropriate input current according to the rated current of the AC receptacle by 10A/15A/20A, with the default is 15A. Similarly, for the backup battery capacity, please select the appropriate value according to usage scenario by 95%/90%/85%, with the default is 95%.





If there is a communication failure, the mUnion icon will show gray as below:



If a system error occurs, the error warning will be shown as below:



The touch screen will automatically turn off after 3 minutes of idle operation. Wake it up by touching anywhere on the screen.

# **Technical Specifications**

Model	MANGO POWER Union (Power Home + Power Move)	Power Move (Detachable Portable Power Station)	
Product Name	Household energy storage		
General			
Net Weight	173.94lbs(78.9kg)	63.63lbs(28.86kg)	
Size	17.6x13.6x31.7inches (446x346x805 mm)	17.6x13.6x13.1 inches (446x346x333 mm)	
Working Temperature	Charging: 0°C~55°C (32°F~131°F) Discharging: -30°C~60°C (-22°F~140°F)		
Warranty		3 years	
Certifications	Meets US and Interna	tional Safety and EMI Standards	
Smart Charge		Yes	
mBoost Mode	Yes		
Running Noise	<45dB		
Battery			
Battery Capacity	6.9 kWh	2.3 kWh	
Cell Chemistry	EV class	s LFP Battery Cell	
Life Span	Capacity Retention >80% after 3500 cycles (@25℃, +0.5C/-0.5C)		
Battery Management Systems	Over Voltage Protection, Overload Protection, Over Temperature Protection, Short Circuit Protection, Low Temperature Protection, Low Voltage Protection, Overcurrent Protection, DC/DC Converter Optimizer		
Input			
Charging Method	AC Wall Outlet, Sola	r Panel, Generator, EV Charger	
AC Charging	Max 3300W	Max 1300W	
MPPT Number	2	1	
Max. DC Input Power for Single MPPT	Max 2000W	Max 2000W	
MPPT Input Voltage Range	60V~150V	60V~150V	
Generator	Support	Support	
EV AC Charging Spot	Adapter needed	Adapter needed	
Inverter			
Rated AC Output Power	4000W	2000W	
Surge Power	6600W/100ms	3300W/100ms	
Maximum Power Point Trackers	2x, Support Both Roof and Portable Solar Panels		
Inverter Efficiency	Up to 95%		
New Inverter Tech	GaN/SiC 3rd generation semiconductor		

24/7 Seamless Home Backup	Yes	Yes	
Backup Essential Circuits Connection	4kW/40A	N/A	
Scalability	Up to 3 devices 21kWh /12kW Extension	N/A	
Output			
Output Port Quantity	19	18	
AC Output	4x20A+1x30A+1x40A(backup) / 4000W	4x20A+1x30A / 2000W	
USB-A (6x)	QC 3.0 27W		
USB-C (1x)		PD 65W	
USB-C (1x)	PD 100W		
Wireless Charging Pad (2x)		15W	
Car Power Output	12V/10A		
DC5521 Output(2x)	12V/5A		
Smart Control			
Connection	Division AWS C:		
App Remote Control	Bluetooth and Wi-Fi  Yes		
OTA Upgrade	Yes Yes		
от торыше	· · · · · · · · · · · · · · · · · · ·		
Customized Mode	Backup Power Mode / Economical Mode /		
	Time-based Control Mode		
Smart Measurement	Yes		
Smart Energy and Carbon Footprint Report	Yes		
Smart Notifications	Yes		
Touch Screen			
Size	4.3 Inches		
Resolution Ratio	480 x 800		
Screen pigment	16.7M colors		
Safety			
Smart Self-Check System		Yes	
9-Chips Security System	Yes	N/A	

13



#### • Does the MANGO POWER Union work with other existing battery systems?

The MANGO POWER Union cannot currently work in parallel with other existing battery systems, but we're working on making it compatible with a variety of systems. Stay tuned for future updates.

## •How long does it take to fully charge the MANGO POWER Union / the Power Move using an AC port?

The MANGO POWER Union (6.9 kWh) supports up to 3300W AC charging, so it can be charged in less than 2.5 hours with the maximum charging speed.

The detachable module Power Move (2.3 kWh) supports up to 1300W AC charging, so it can also be charged in less than 2.5 hours with the maximum charging speed.

#### •Can the MANGO POWER Union be upgraded?

The MANGO POWER Union supports OTA upgrades.

## **Storage and Maintenance**

• Ideally, use and store the product in a place of between 20°C~30°C (68°F~86°F), and always keep it away from water, intense heat, and sharp objects. For an extended product lifespan, do not store it in places of temperatures above 45°C (113°F) or below -10°C (14°F).

• For long-term storage, please discharge the product every three months (firstly discharge it to 0%, then fully recharge it, and lastly discharge it to 60%); the product will not be covered by the warranty if it is not charged or discharged for more than 6 months.

### **Declaration**

7

Some changes may occur without notice such as external appearance or specifications due to availability of materials or improvements to the hardware or app that are made over time.

Our company shall not be liable for any damage caused during force majeure events such as wildfires, typhoons, floods, earthquakes, etc., or for the user's intentional or unintentional negligence or misuse of the product, or for other abnormal conditions.

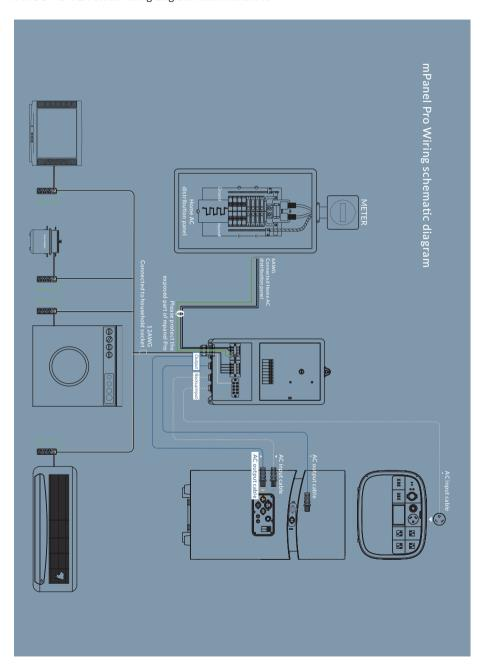
No compensation shall be made for damages resulting from the use of non-standard adapters and accessories.

This unit is not suitable for use on equipment or machines involving: personal safety, such as atomic energy devices, Hi-Fi player devices, emergency medical devices, etc., or any equipment or machines that require extremely highly reliable power sources. We are not responsible for accidents, fires, wrongful or negligent actions caused by such equipment or machines which may result in damage when connected to a MANGO POWER Union unit.

# **Appendix**

7

MANGO POWER Union wiring diagram with mPanel Pro







Please scan this QR code for more product information