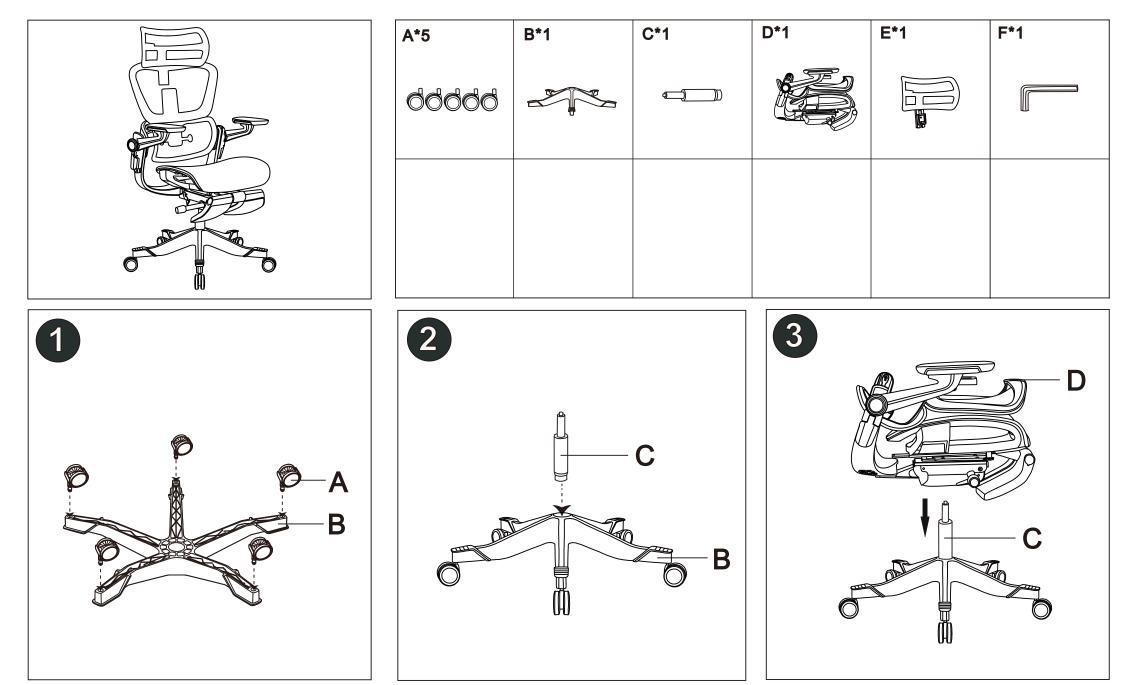
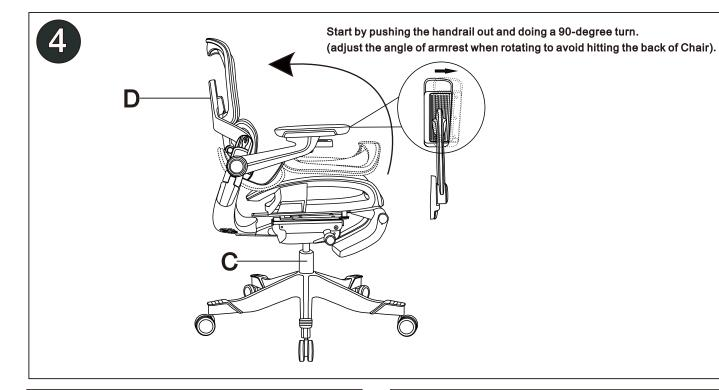
ASSEMBLY INSTRUCTION

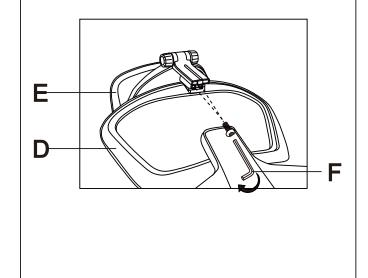
BEFORE USE AND ASSEMBLY THIS PRODUCT, PLEASE READ THIS INSTRUCTION CAREFULLY







Before installation, remove the 2 screws from the backrest head, fasten the headrest, then install and lock it with screws.





WARNING

FAILURE TO FOLLOW THESE INSTRUCTIONS MAYRESULT IN SERIOUS INJURY

- 1. THIS PRODUCT IS DESIGNED FOR SEATING ONLY. DO NOT STAND ON THIS PRODUCT. DO NOT USE IT AS A STEP LADDER
- 2. DO NOT USE THIS PRODUCT UNLESS ALL BOLTS AND PARTS ARE FIRMLY TIGHTENED. AT LEAST WITHIN 3 MONTHS, YOU HAVE TO CHECK ALL THE PARTS FOR SAFETY USE.
- 3. IF ANY PARTS ARE MISSING, DAMAGED OR WORN, STOP USING THIS PRODUCT, PREPAIR THE PRODUCT WITH MANUFACTURER'S SUPPLIED PARTS.
- 4. DO NOT SIT ON THE ARMREST OF THIS PRODUCT.
- 5. THIS PRODUCT IS DESIGNED FOR SITTING ONE PERSON AT A TIME.
- 6. CHILDREN UNDER THE AGE OF 10, PLEASE USE UNDER ADULT SUPERVISION.