LED HIGH BAY LIGHT

User Manual

Product Features

- Direct Electrical Connection (Plug in)
- · NO UV or IR Radiation
- · High Brightness SMD
- High energy efficiency, low power consumption

Supermarkets

· Exhibition halls

Similar places

Stadiums

· Long life-span,Low temperature rising

Application

High bay is designed for

- · Factories
- Workshops
- Warehouses
- Highway toll stations
- · Gas stations

- Packing List
- 1 × High Bay Light with Plug
- 1 × Safte Rope
- 1 × User Manual
- 1 × Hanging Ring

Precautions

Please cut off the power before installation.
 This product should be installed by a certified electrician in accordance with applicable national, state, and local building and electrical codes.

Web:

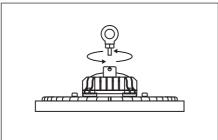
Email:

www.langy-energy.com

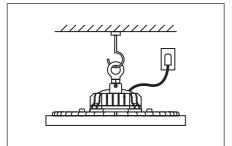
service@langy.cc

 Ensure all mounts are securely attached and will support the weight of the fixture. Failure to properly support the fixture may result in damage or injury, for which the manufacturer does not assume responsibility.

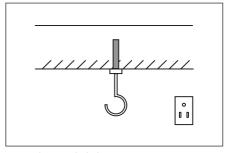
Installation Step



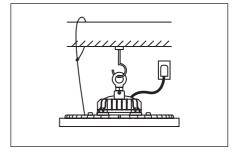
1. Screw the hanging ring into the hole of the back cover.



3. Hang the lamp up and plug it in.



2. Hook not included



4. Hanging the safety rope.

Specification

Item NO.	LGHB01-100	LGHB01-150	LGHB01-200
Power	100W	150W	200W
LED Qty	120PCS	180PCS	240PCS
Color Temperature	5000K		
System Efficacy	140Lm/W		
Beam Angle	120°		
CRI	>80Ra		
System Power Consumption	±5W		
Waterproof Grade	IP65		
Input Voltage	AC 100-277V		
Life span	> 50,000 Hours		
Operating Temperature	-50 °F − 140 °F		

WARNING

Only qualified personnel should install the lamp and ensure they follow the instruction manual. Any improper installation might cause falling, electric shock, fire, or other injury, damage or hazard.

Important Safety Information

- To avoid damage, electric shock or fire, please do not modify the lamp without confirming with the supplier first.
- 2. If the external flexible cable or cord of the lamp is damaged, it should only be replaced by the supplier, a service agent or qualified person.
- 3. Any improper installation might cause falling, electric shock, fire, or other injury, damage or hazard.
- 4. Please disconnect power before installation or any maintenance of the lamp.
- 5. Please disconnect power if it begins to smoke or emit odors, since fire or electric shock may occur.
- 6. Ask qualified electrician to inspect and maintain the light.
- 7. Please do not touch the power supply when the lamp is operating.
- 8. Avoid looking directly into the lamp when illuminated.
- 9. Pay attention to fire, electricity and shock.
- 10. Be aware that sulfides, corrosive and soluble chemicals can damage the lampshade and even cause the hulb to die
- 11. The normal use environment temperature is $-30^{\circ}\text{C} \sim 50^{\circ}\text{C}$. Exceeding this range will adversely affect product life.

Warranty Limited

LIMITED **THREE-YEAR** WARRANTY. Should this product fail to perform satisfactorily due to a defect or poor workmanship within Three years from the date of purchase, return it to the place of purchase and it will be replaced, free of charge.

Incidental or consequential damages are excluded from the warranty.

Manufacturer: Langy Innovations Technology Co.,Ltd

Add: Jingiao Road, Yingtan City, Jiangxi Province, China.

Importer: SUNRUI TRADING LLC

Add: 405 N BOWSER RD., SUITE #6A, RICHARDSON, TX, 75081 US

Customer Service: 1(800)518-3280