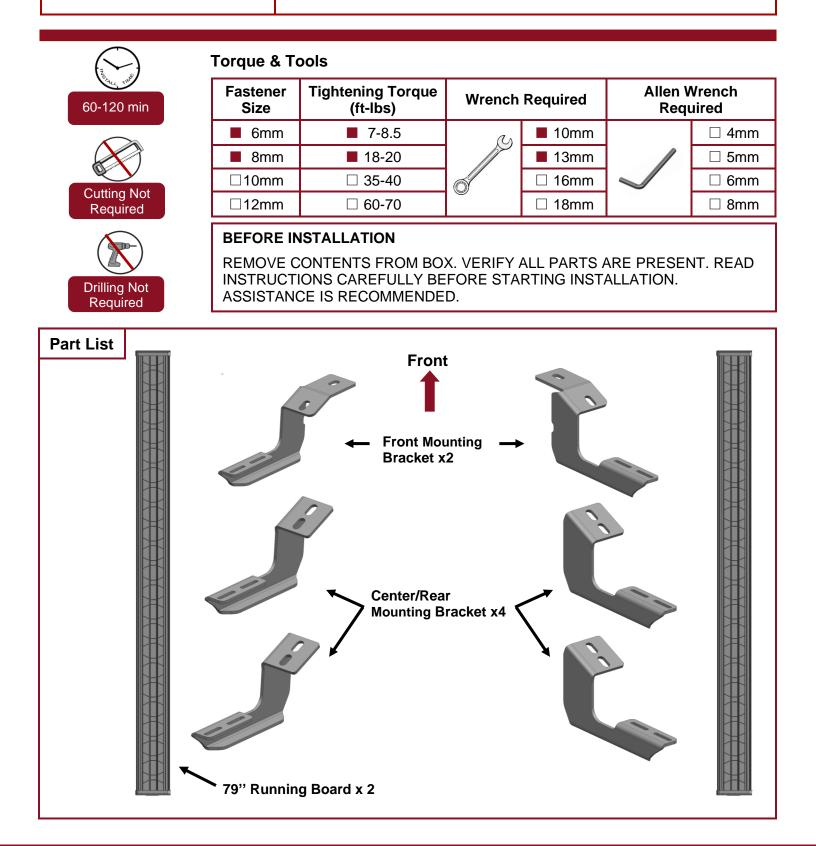


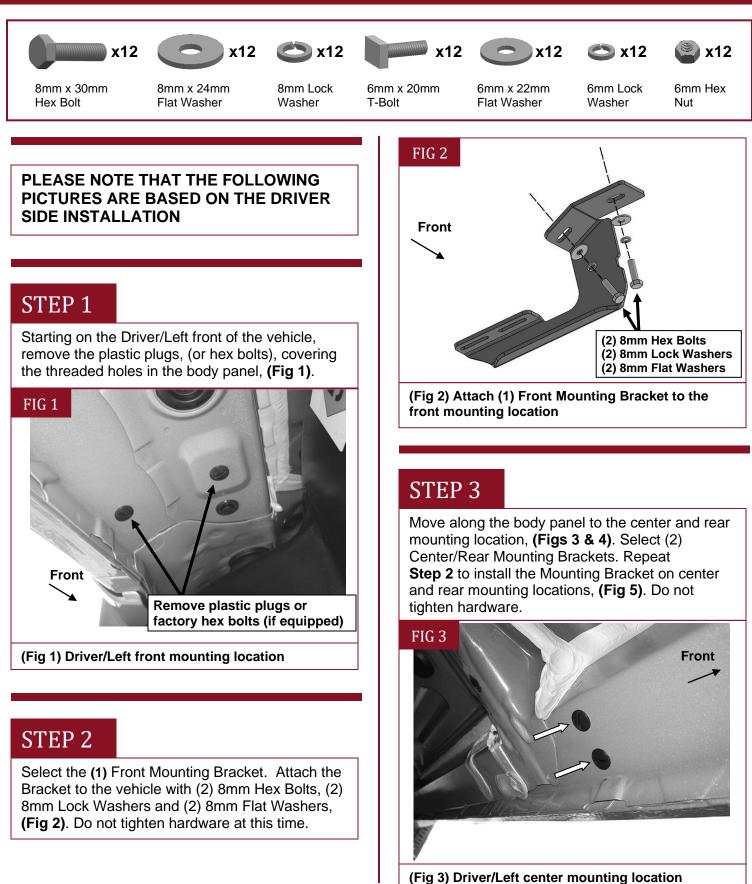
# **SPEAR RUNNING BOARD**

PART #: TAC-TA6-020

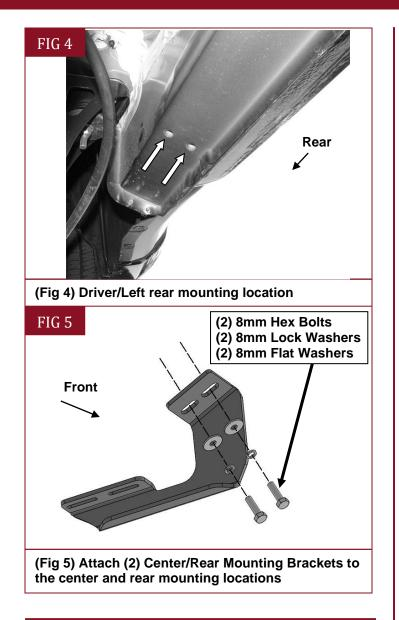
FITS: 2005-Up Toyota Tacoma Double Cab





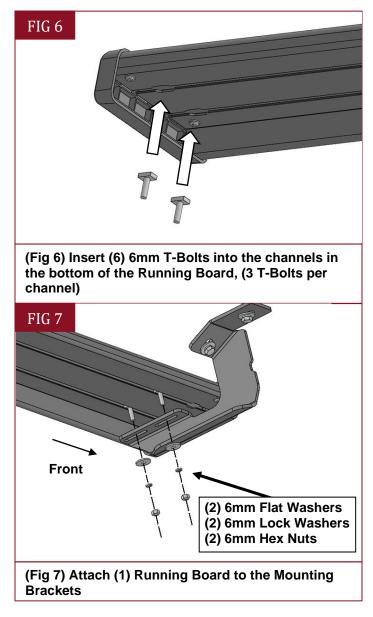






#### STEP 4

Select (1) Running Board. Insert (6) 6mm T-Bolts into the channels in the bottom of the Running Board, (**Fig 6**), (3 T-Bolts per channel). Attach the Running Board to the (3) Mounting Brackets with (6) 6mm Flat Washers, (6) 6mm Lock Washers and (6) 6mm Hex Nuts, (**Fig 7**). Do not tighten hardware.



## STEP 5

Level and adjust the Running Board and fully tighten all hardware.

### STEP 6

Repeat **Steps 1—5** to attach the other side Running Board.



#### STEP 7

Do periodic inspections to the installation to make sure that all hardware is secure and tight.

#### Attention

To protect your investment, do not use any type of polish or wax that may contain abrasives that could damage the finish.

Mild soap may be used also to clean the Running Boards.